# **Bluejay Mining**

# ERMA support endorses Dundas and underlines potential strategic importance of Greenland

Bluejay Mining PLC ("JAY") has announced that it has received "official support" for the Dundas Ilmenite Project from the European Raw Materials Alliance ("ERMA"). Co-funded by the EU, the ERMA is a network of public and private sector organisations covering the raw materials supply chain, with a primary role of securing materials to support industrial ecosystems in the EU. Fulfilling ERMA's qualification requirements is a seal of approval on the project and may unlock new marketing channels for the up to 190ktpa of Dundas' ilmenite output which is not currently covered by the Master Distribution Agreement with a major Asian conglomerate signed in Dec'20, as well as potentially easing the financing process. Meanwhile, ilmenite prices remain very solid, presenting an upside risk to our long-term assumptions for Dundas. With the alleviation of global Covid-19 restrictions we anticipate BlueJay will be able to conduct a full field season in 2022 after a two-year hiatus, which should allow Bluejay to significantly advance Dundas towards a final investment decision, as well as the enticing prospect of first activities at Disko-Nuussuaq ("Disko") under the newly-incorporated JV with KoBold Metals ("KoBold").

# Fieldwork is expected to resume in 2022; Disko moving into focus with cashed-up partner

With the relaxation of Covid-19 restrictions allowing the first full field season in Greenland since 2019, we expect JAY will be able to accelerate progress at Dundas in 2022. We also note that the Disko JV between JAY and KoBold was incorporated on 1st Feb, with the latter having recently raised US\$192.5m in series-B funding. This bodes well for the upcoming field activities, which are currently in the final stages of planning. Under the terms of the JV, KoBold has committed to US\$3.4m in expenditure on geological and geophysical studies in 2022, and US\$11.4m on drilling or completion of 15 pre-agreed drill holes by the end of 2024. Decades of historical exploration at Disko has shown it to have the hallmarks of a globally-significant nickel-copper-cobalt-PGM magmatic massive sulphide system, analogous to Norilsk-Talnakh nickel district in Siberia, the most valuable single orebody of any type on earth. Two large conductive targets at Disko, identified by Bluejay as "drill-ready", are comparable in footprint to Noril'sk-Talnakh ore bodies. A successful massive sulphide discovery at Disko could therefore be transformative for JAY's investment case, with the JV likely dwarfing Dundas in terms of potential value.

#### Ukraine conflict underlines the strategic importance of Greenland to RoW

Ilmenite prices have remained robust in early 2022 despite the geopolitical shockwaves from Russia's invasion of Ukraine, with spot Chinese import prices up 5% YTD at US\$439/t. Indeed, feedstock supply in Europe could be materially impacted by the crisis, as we estimate Group DF's operations in Ukraine account for ~5-6% of global output in terms of contained TiO2 units. However, we believe the potential impact of trade sanctions against Russia on titanium feedstock demand is unlikely to be significant in the global context, with Russia accounting for ~2-3% of the world's TiO2 pigment output and adequate spare capacity ex-Russia to take up any slack. The implications for titanium sponge, a precursor to titanium metal used, amongst other applications, in aircraft engines, could be more profound, with Russia a notable player in the industry. In our view, the Ukraine crisis underlines the strategic importance of Greenland, both geographically and in terms of raw material security supply for North America and Europe, which should weigh in JAY's favour as evidenced by ERMA's support.

### Valuation remains compelling

We model a long-term ilmenite price of US\$210/t (FOB), more conservative than the PFS input of US\$232/t and current spot at ~US\$344/t. On this basis we reach a Dec'22E NPV8% of US\$338m for Dundas, to which we apply a 0.8x multiple. We then add a further US\$60m for JAY's earlier-stage exploration assets, including a conservative US\$30m for Disko. Adjusting for working capital and G&A, we derive a total Dec'22E risked SOTP of US\$331m or 26p/sh (+222% from current share price), a slight increase on our previous 24p/sh target as we have rolled our valuation date to Dec'22E from Dec'21E.

GICS Sector	Materials
Ticker	LN:JAY
Market cap 2-Mar-22 (£m)	79
Share price 2-Mar-22 (GBp)	8.1
Target price 31-Dec-22 (GBp)	26

222%

Upside from the current share price to our 26p/sh target

# 340ktpa

Current Master Distribution Agreement of 440ktpa total planned annual output



H&P Advisory Limited is Corporate Broker to BlueJay Mining Plc. The cost of producing this material has been covered by Bluejay Mining Plc as part of a contractual engagement with H&P; this report should therefore be considered an "acceptable minor nonmonetary benefit" under the MiFID II Directive.

### Roger Bell

Director, Mining Research

T +44-207-907-8534 E <u>rb@hannam.partners</u>

### Ryan Hampton

Research Analyst

T +44-207-907-8500 E rh@hannam.partners

### Jay Ashfield

**Director, Mining Sales** 

T +44-207-907-8500 E ja@hannam.partners

H&P Advisory Limited 3rd Floor, 7-10 Chandos Street, London W1G 9DQ

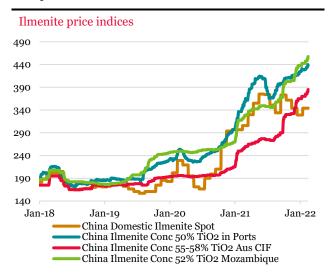
## ERMA support a positive seal of approval on Dundas, helping to unlock funding

Receiving official support from the ERMA provides another positive endorsement as JAY continues to make progress on key aspects of Dundas, gradually de-risking the project:

- Electronic nautical charts covering the key seaward approach were published in Jan'22 by the Danish Geodata Agency;
- The bulk sampling programme was finalised in Dec'21 allowing more final product samples to be sent to end customers for evaluation;
- A premier European investment bank was conditionally appointed in Nov'21 as lead arranger of the project financing, which may include cheap sources of debt from Export Credit Agencies, with ERMA support providing further credibility;
- Pre-construction works are planned at Dundas in 2022 to prepare for development alongside the project finance syndicate.

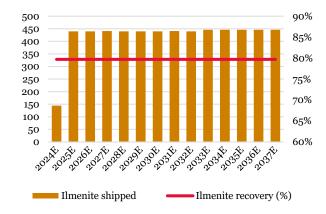


## **Key Charts**



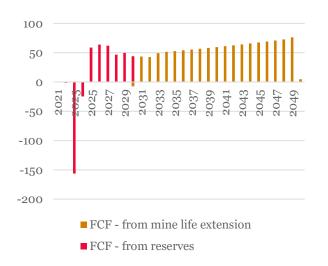
Source: Bloomberg

### Ilmenite tonnage shipped and recovery rate



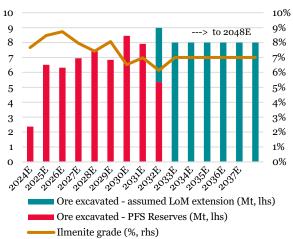
Source: Company reports, H&P estimates.

#### Dundas FCF (US\$m)



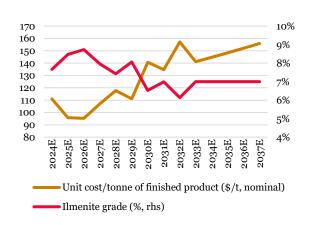
Source: Company reports, H&P estimates.

### Ore excavated vs Grade



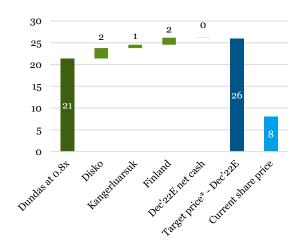
Source: Company reports, H&P estimates.

### Unit cost of finished product vs RoM ilmenite grade



Source: Company reports, H&P estimates.

### Price target derivation (GBp per share)



Source: H&P estimates, \*PT rounded to nearest 1p.

### **Bluejay Summary Financials & Valuation Metrics**

Income statement						
Year end December		2020A	2021E	2022E	2023E	2024E
Revenue	£m	-	-	-	-	26.4
Cost of Sales	£m	-	-	-	0.0	(7.2)
Depreciation	£m	(o.6)	=	=	-	(7.6)
Gross profit/(loss)	£m	-	-	-	0.0	19.2
Other operating costs	£m	(2.5)	(0.0)	(0.0)	(2.0)	(5.1)
Operating profit/(loss)	£m	(2.5)	(0.0)	(0.0)	(2.0)	14.1
Finance income	£m	0.0	-	-	-	-
Finance Costs	£m	-	-	-	-	-
FX gains/losses	£m	(0.1)	(0.1)	(0.1)	(0.1)	(0.1)
Other gains/(losses)	£m	0.0	0.0	0.0	0.0	(0.6)
Profit/(Loss) before tax	£m	(2.5)	0.0	0.0	(2.0)	5.8
Tax credit/(expense)	£m	0.2	-	-	-	-
Net profit/(loss)	£m	(2.3)	0.0	0.0	(2.0)	5.8
EBITDA	£m	(2.5)	0.0	0.0	(2.0)	14.1

Cash flow statement						
Year end December		2020A	2021E	2022E	2023E	2024E
Profit/(loss) before tax	£m	(2.5)	0.0	0.0	(2.0)	5.8
Depreciation	£m	(0.6)	-	-	-	(7.6)
Other non-cash items/adjustment	s £m	1.6	0.2	0.2	0.2	15.4
Operating cash inflow/(outflow	w £m	(1.5)	0.2	0.2	(1.8)	13.7
Working capital change	£m	(0.0)	0.0	(1.0)	1.0	(1.3)
Net interest (paid)/received	£m	-	-	-	-	-
Tax (paid)/received	£m	0.2	-	-	-	-
CFO	£m	(1.3)	0.3	(o.8)	(o.8)	12.4
Additions to PPE	£m	(0.2)	-	-	(119.3)	(31.0)
Other	£m	(2.5)	(2.5)	(2.5)	(2.5)	(2.5)
CFI	£m	(2.7)	(2.5)	(2.5)	(121.8)	(33.5)
Minimum debt repayments	£m	-	-	-	-	-
Other movement in net debt	£m	-	-	-	-	-
New equity issued	£m	-	-	-	-	-
Other	£m	(0.1)	(0.1)	(0.1)	(0.1)	(0.1)
CFF	£m	(0.1)	(0.1)	(0.1)	(0.1)	(0.1)
Net change in cash	£m	(4.4)	(2.4)	(3.4)	(122.7)	(21.3)
FX impact on cash & equivalents	£m	(0.0)	(0.0)	(0.0)	(0.0)	(0.0)
Beginning cash & equivalents	£m	10.3	5.9	3.5	0.1	(122.7)
Ending cash & equivalents	£m	5-9	3-5	0.1	(122.7)	(143.9)

Balance sheet						
Year end December		2020A	2021E	2022E	2023E	2024E
Cash balance/(funding shortfall)	£m	5.9	3.5	0.1	(122.7)	(143.9)
Receivables	£m	1.5	0.8	1.0	-	2.2
Inventory	£m	-	-	-	-	-
Other	£m	0.1	0.1	0.1	0.1	0.1
Current Assets	£m	7-5	4-4	1.2	(122.6)	(141.7)
PPE	£m	2.6	2.6	2.6	121.9	145.3
Other	£m	26.8	29.3	31.9	34.5	37.1
Fixed Assets	£m	29.3	31.9	34-5	156.3	182.3
Payables	£m	1.2	0.8	-	(0.0)	0.9
Short Term Debt	£m	-	-	-	-	-
Other	£m	0.1	0.1	0.1	0.1	0.1
Current Liabilities	£m	1.2	0.9	0.1	0.1	1.0
Long term debt	£m	-	-	-	-	-
Other	£m	0.5	0.5	0.5	0.5	0.5
Non Current Liabilities	£m	0.5	0.5	0.5	0.5	0.5
Total Equity	£m	36.9	36.7	36.0	34.2	41.1

Ratios and per share data						
Year end December		2020A	2021E	2022E	2023E	2024E
Wtd average shares in issue	m	971.6	971.6	971.6	971.6	971.6
Revenue growth	%		0%	0%	0%	0%
EBITDA margin	%					53%
ROCE	%	-10%	0%	0%	-1%	4%
ROE	%	-6%	0%	0%	-6%	15%
EPS	£p/sh	(0.2)	0.0	0.0	(0.2)	0.6
Free cash flow	£m	(5.0)	0.0	(1.0)	(120.3)	(18.9)
FCF/share	£m/sh	(0.01)	0.00	(0.00)	(0.12)	(0.02)
Net debt/equity	%	-17%	-10%	0%	364%	363%
EV/EBITDA	x	(39.8)	4,767.0	4,928.5	(115.0)	17.7
EV/Sales	x					9.4

Production volumes						
Year end December		2020A	2021E	2022E	2023E	2024E
Ilmenite	kt	-	-	-	-	145

Shipment volumes						
Year end December		2020A	2021E	2022E	2023E	2024E
Ilmenite	kt	_	_	_	-	145

Mineral sands price assumptions (nominal)							
Year end December		2020A	2021E	2022E	2023E	2024E	
Ilmenite - spot	US\$/tonne	190	221	226	232	238	
Ilmenite - realised	US\$/tonne			223	229	235	

Cash Costs						
Year end December		2020A	2021E	2022E	2023E	2024E
Cash costs/t finished product	US\$/tonne	-	-	-	-	111
Total Cash Cost	US\$m	(3)	-	-	(3)	(16)
Cost of sales (P&L)	US\$m	-	-	-	0	(19)

Market cap, net debt & enterprise value								
Year end December		2020A	2021E	2022E	2023E	2024E		
Market Cap	£m	105.0	105.0	105.0	105.0	105.0		
Net Cash/(Debt)	£m	5.9	3.5	0.1	(122.7)	(143.9)		
Rolling EV	£m	99.1	101.5	104.9	227.6	248.9		

Valuation/ Price Target Derivation - Dec'19E										
Year end December		Value	Multiple	Risked NAV						
Dundas Ilmenite project	US\$m	338.0	0.8	270.4						
Other projects	US\$m	60.0	1.0	60.0						
Net Debt/ Cash	US\$m	0.1		0.1						
Total Value	US\$m	398.1		330.5						
Shares outstanding	m			971.6						
NPV/ Target Price per share	US cents			34.0						
USD/GBP FX	\$/£			1.30						
NPV/ Target Price per share*	GBp			26						
Current share price	GBp			8.1						
Upside from current share price	%			222%						

<sup>\*</sup>Rounded to nearest 1p

Source: H&P estimates, Company Reports, CapIQ

#### **Disclaimer**

This Document has been prepared by H&P Advisory Limited ("**H&P**"). It is protected by international intellectual property laws and we hereby assert our copyright in the Document. This document is for the recipient's use in connection with considering a potential business relationship with H&P only. This Document and any related materials are confidential and may not be distributed or reproduced (in whole or in part) in any form without H&P's prior written permission.

By accepting or accessing this Document or any related materials you agree to be bound by the limitations and conditions set out herein and, in particular, will be taken to have represented, warranted and undertaken that you have read and agree to comply with the contents of this disclaimer including, without limitation, the obligation to keep information contained in this Document and any related materials confidential.

This Document does not represent investment research for the purposes of the rules of the Financial Conduct Authority ("FCA Rules"). To the extent it constitutes a research recommendation, it takes the form of NON-INDEPENDENT research for the purposes of the FCA Rules. As such it constitutes a MARKETING COMMUNICATION, has not been prepared in accordance with legal requirements designed to promote the independence of investment research and is not subject to any prohibition on dealing ahead of dissemination of investment research.

The information contained herein does not constitute an offer or solicitation to sell or acquire any security or fund the acquisition of any security by anyone in any jurisdiction, nor should it be regarded as a contractual document. Under no circumstances should the information provided in this Document or any other written or oral information made available in connection with it be considered as investment advice, or as a sufficient basis on which to make investment decisions. This Document is being provided to you for information purposes only.

The distribution of this Document or any information contained in it and any related materials may be restricted by law in certain jurisdictions, and any person into whose possession this Document or any part of it comes should inform themselves about, and observe, any such restrictions.

The information in this Document does not purport to be comprehensive and has been provided by H&P (and, in certain cases, third party sources) and has not been independently verified. No reliance may be placed for any purposes whatsoever on the information contained in this Document or related materials or in the completeness of such information.

The information set out herein and in any related materials reflects prevailing conditions and our views as at this date and is subject to updating, completion, revision, verification and amendment, and such information may change materially. H&P is under no obligation to provide the recipient with access to any additional information or to update this Document or any related materials or to correct any inaccuracies in it which may become apparent.

Whilst this Document has been prepared in good faith, neither H&P nor any of its group undertakings, nor any of its or their respective directors, members, advisers, representatives, officers, agents, consultants or employees makes, or is authorised to make any representation, warranty or undertaking, express or implied, with respect to the information or opinions contained in it and no responsibility or liability is accepted by any of them as to the accuracy, completeness or reasonableness of such information or opinions or any other written or oral information made available to any party or its advisers. Without prejudice to the foregoing, neither H&P nor any of its group undertakings, nor any of its or their respective directors, members, advisers, representatives, officers, agents, consultants or employees accepts any liability whatsoever for any loss howsoever arising, directly or indirectly, from use of this Document and/or related materials or their contents or otherwise arising in connection therewith. This Document shall not exclude any liability for, or remedy in respect of, fraudulent misrepresentation.

All statements of opinion and/or belief contained in this Document and all views expressed and all projections, forecasts or statements regarding future events or possible future performance represent H&P's own assessment and interpretation of information available to it as at the date of this Document. This Document and any related materials may include certain forward-looking statements, beliefs or opinions. By their nature, forward-looking statements involve risk and uncertainty because they relate to events and depend on circumstances that will occur in the future. There can be no assurance that any of the results and events contemplated by the forward-looking statements contained in the information can be achieved or will, in fact, occur. No representation is made or any assurance, undertaking or indemnity given to you that such forward looking statements are correct or that they can be achieved. Past performance cannot be relied on as a guide to future performance.

This Document is directed at persons having professional experience in matters relating to investments to whom Article 19 of the Financial Services and Markets Act 2000 (Financial Promotion) Order 2005 ("FPO") applies, or high net worth organisations to whom Article 49 of the FPO applies. The investment or investment activity to which this communication relates is available only to such persons and other persons to whom this communication may lawfully be made ("relevant persons") and will be engaged in only with such persons. This Document must not be acted upon or relied upon by persons who are not relevant persons.

This Document is not intended for distribution to, or use by any person or entity in any jurisdiction or country where such distribution or use would be contrary to local law or regulation. In particular, the information contained in this Document is not for publication, release or distribution, and may not be taken or transmitted into: (i) the United States or its territories or possessions, or distributed, directly or indirectly, in the United States, its territories or possessions or to any U.S. person as such term is defined in Regulation S of the Securities Act; or (ii) Australia, Canada, Japan, New Zealand or the Republic of South Africa. Any failure to comply with this restriction may constitute a violation of United States, Canadian, Japanese, New Zealand or South African securities law. Further, the distribution of this document in other jurisdictions may be restricted by law, and persons into whose possession this Document comes are required to inform themselves about, and observe, any such restrictions.

H&P may from time to time have a broking, corporate finance advisory or other relationship with a company which is the subject of or referred to in the Document.

This Document may contain information obtained from third parties, including ratings from credit ratings agencies such as Standard & Poor's. Reproduction and distribution of third party content in any form is prohibited except with the prior written permission of the related third party. Third party content providers do not guarantee the accuracy, completeness, timeliness or availability of any information, including ratings, and are not responsible for any errors or omission (negligent or otherwise), regardless of the cause, or for the results obtained from the use of such content. Third party content providers give no express or implied warranties, including, but not limited to, any warranties of merchantability or fitness for a particular purpose or use. Third party content providers shall not be liable for any direct, indirect, incidental, exemplary, compensatory, punitive, special or consequential damages, costs, expenses, legal fees or losses (including lost income or profits and opportunity costs or losses caused by negligence) in connection with any use of their content including ratings. Credit ratings are statements of opinions and are not statements of fact or recommendations to purchase, hold or sell securities. They do not address the suitability of securities or the suitability of securities for investment purposes, and should not be relied on as investment advice.

In H&P's view this material is considered as "acceptable minor non-monetary benefit" under MiFID II as it is either: (i) "non-substantive short-term market commentary"; and/or (ii) making a brief reference to existing H&P research and, as such, is in-and-of-itself non-substantive; and/or (iii) paid for by a corporate issuer or potential corporate issuer as part of a contractual engagement with H&P.

H&P Advisory Ltd is registered in England No.11120795. Registered Office: 3rd Floor, 7-10 Chandos Street, London W1G 9DQ. H&P Advisory Limited is authorised and regulated by the Financial Conduct Authority (Firm Reference Number 805667).

All rights reserved, this Document may not be reprinted in whole or in part by any means including but not limited to electronic publishing, mechanical publishing, audio recording, etc. without the explicit written consent of the copyright holder.